

BRIDGE PRICE LIST 2020

BridgeEnglish, BridgePathways and Network Partners

Intensive English Programs | Undergraduate | Graduate

LOCATIONS



PridgeEnglish - Denver, Colorado



English Programs Pricing

Program Information

Flexible start dates General English and Business English start every Monday.

Course duration

General and Business English have a minimum stay of one week. Academic English is offered in 10-week terms. Lessons are 45 minutes in duration.

	Lessons Per Week	Hours Per Week	Price Per Week	Price Per 10-Week Term
Academic Group	27	20 group	\$360	\$3600

General English Programs	Lessons Per Week	Hours Per Week	Price Per Week (1-10 weeks)	Price Per Week (11+ weeks)
General Tourist	20	15 group	\$290	\$275
General Group	27	20 group	\$350	\$335
General Combo 15	47	20 group + 15 private*	\$1520	\$1450
General Full Immersion	50	37.5 private	\$2925	\$2770

^{*}Number of private hours can be modified.

Business English Programs	Lessons Per Week	Hours Per Week	Price Per Week (1-10 weeks)	Price Per Week (11+ weeks)
Business Tourist	20	15 group	\$495	\$470
Business Group	28	21 group	\$695	\$660
Business Combo 6	36	21 group + 6 private	\$1163	\$1105
Business Combo 9	40	21 group + 9 private	\$1397	\$1327
Business Combo 15	48	21 group + 15 private	\$1865	\$1770
Business Full Immersion	50	37.5 private	\$2925	\$2770

Business English Packages	Lessons Per Week	Hours Per Week	Price (1-10 weeks)	Price (11+ weeks)
Business Full Immersion + Home- stay Half-board	50	37.5 private	\$3205 (1 week)	\$3050 (1 week)
Business English All Inclusive (4 weeks)	20	15 group	\$3344 (4 weeks)	\$3244 (4 weeks)

Other Courses	Total Lessons	Total Hours	Price
Private Class		1 private	\$79
Live & Learn English for Au Pairs*	48	36 group	\$250

^{*}For J-1 visas only.

Accommodation, Transfer and Other Services Pricing

Accommodation	Price
Homestay Half-board (breakfast & dinner)	\$40 per night
Hotel	\$80-150 per night

Airport Transfer	Price
Private Car (one-way)	\$87


Other Services	Price
I-20 Express Mailing	\$97
Health insurance	\$49/week \$150/month
Registration Fee	\$155
Materials & Resources Fee (General)	\$79/month
Materials & Resources Fee (Business)	\$89/month
Materials & Resources Fee (Academic)	\$199/term











Program Information

Lessons per week: 27 1 lesson = 45 minutes Hours per week: 20

Capital Intensive English Program

Total	\$13892
Books Insurance and Supplies	\$1800
Living Expenses	\$5212
Tuition and Fees	\$6880
Estimated Expenses - 15-Week Term	

Most Popular Degree Programs

Music, Media, Business, Law, Nursing

Undergraduate Degree – Estimated Yearly Expenses	
University Application Fee	\$0
Tuition	\$36552*
Housing	\$5134
Dining	\$5290
Student Fees	\$320
Total	\$47296

Graduate Degree – Estimated Yearly Expenses	
University Application Fee	\$0
Tuition	\$16224**
Housing	\$5134
Dining	\$5290
Student Fees	\$220
Total	\$26868

^{*}Based on full-time program (12-18 credit hours).

^{**}This amount is based on 12 credits per semester of MBA program (per-credit cost varies based on degree program)



Most Popular Degree Programs


Business, Computer Science, Criminal Justice, Biology, Kinesiology, Nursing, Psychology, Education, Health Sciences (Nursing, Radiology), Mechanical Engineering

Undergraduate Degree – Estimated Yearly Expenses	
University Application Fee	\$0
Tuition	\$23163
Meal Plan and Housing	\$11300*
Student Fees	\$30
Total	\$34493

Graduate Degree – Estimated Yearly Expenses	
University Application Fee	\$0
Tuition	\$22304**
Meal Plan and Housing	\$11300*
Student Fees	\$30
Total	\$33634

^{*}Housing and Dining plan may range in price from \$8720-\$13080 per year, depending on meal plan options.

^{**}Tuition varies based on degree program.



Most Popular Degree Programs

Accounting, Business, Communications, Criminal Justice, Forensics, Health Sciences, Hospitality, MBA, Nursing, Pharmacy

Undergraduate Degree – Estimated Yearly Expense	S
University Application Fee	\$0
Tuition	\$17670*
Housing	\$4950
Dining	\$4880
Student Fees	\$1480
Total	\$28980

Graduate Degree – Estimated Yearly Expenses		
University Application Fee	\$0	
Tuition	\$11928**	
Housing	\$4950	
Dining	\$4880	
Student Fees	\$1480	
Total	\$23238	

^{*}Based on average 31 course credits per year (most courses equal 3 credits).

^{**}Based on 24 credits per year for MBA. (Tuition varies for other graduate degree programs.)



Program Information

- Lessons per week: 27
- 1 lesson = 45 minutes
 - Hours per week: 20

BridgePathways Academic English Program

Estimated Expenses	8-Week Term	10-Week Term
Academic English Program Tuition	\$3811	\$3970
Registration Fee (one-time fee)	\$155	\$155
Express Mailing of I-20	\$97	\$97
Materials and Resources Fee	\$199	\$199
Health Insurance	\$300	\$398
Housing	\$1430	\$1788
Dining	\$1461	\$1826
Student Fees	\$52	\$65
Total	\$7505	\$8498


Most Popular Degree Programs

Architecture, Sustainable
Design, GeoDesign, Construction
Management, Environmental
Sustainability, Business,
Engineering, Industrial Design,
Animation, Graphic Design
Communication, Textile Design,
Textile Materials, Technology

*Based on 18 credit hours per year for most graduate degrees. Tuition varies based on degree program.

Undergraduate Degree – Estimated Yearly Expenses		
University Application Fee	\$40	
Tuition	\$40680	
Housing	\$6080	
Dining	\$6210	
Student Fees	\$220	
Total	\$53230	

Graduate Degree – Estimated Yearly Expenses		
University Application Fee	\$40	
Tuition	\$28560*	
Housing	\$6080	
Dining	\$6210	
Student Fees	\$220	
Total	\$41110	



Most Popular Degree Programs


Business
Administration
and Management,
Computer Science,
Digital Media
Production,
Finance, Speech
Communication and
Rhetoric, Psychology,
Sociology, Sports
Management

Undergraduate Degree – Estimated Yearly Expenses	
University Application Fee	\$50
Tuition	\$36460*
Housing	\$8680
Dining	\$5840
Student Fees	\$1450
Total	\$52480

Graduate Degree – Estimated Yearly Expenses	
University Application Fee	\$75
Tuition	\$16470**
Housing	\$10850
Dining	\$5840
Student Fees	\$0
Total	\$33235

^{*}Based on average 31 course credits per year (most courses equal 3 credits).

^{**}Based on 18 credit hours per year for MS or Education. Tuition varies for other graduate degree programs.



Program Information

- Lessons per week: 27
- 1 lesson = 45 minutes
 - Hours per week: 20

BridgePathways Academic English Program


Estimated Expenses – 10-Week Term	
Academic English Program Tuition	\$3600
Registration Fee (one-time fee)	\$155
Express Mailing of I-20	\$97
Materials and Resources Fee	\$199
Health Insurance	\$398
Total	\$4449*

Most Popular Degree Programs

Aerospace/Aviation, Engineering Technology, Advanced Manufacturing, Hospitality

Undergraduate Degree – Estimated Yearly Exp	enses
University Application Fee	\$25
Tuition	\$18859
Estimated Off-Campus Living Expenses	\$9694
Student Fees	\$1237
Total	\$29815
Graduate Degree - Estimated Yearly Expenses	
University Application Fee	\$50
Tuition	\$18859
Estimated Off-Campus Living Expenses	\$9694
Student Fees	\$1237
Total	\$29840

^{*}When level 5 of the ESL program is held on campus, students may be subject to minimal student fees from MSUD.



University Degrees

Most Popular Degree Programs

Business,
Management,
Marketing,
Engineering,
Homeland Security,
Law Enforcement,
Psychology, Biomedical
Engineering,
Neuroscience

Undergraduate Degree – Estimated Yearly Expenses

ondorgradate Bogroo	Ectimated rearry Expenses	
University Application Fee		\$0
Tuition		\$35454*
Housing and Dining		\$13442
Student Fees		\$4827
Total		\$53723
	University Application Fee Tuition Housing and Dining Student Fees	University Application Fee Tuition Housing and Dining Student Fees

Graduate Degree – Estimated Yearly Expenses

University Application Fee	\$0
Tuition	\$26760**
Housing and Dining	\$13442
Total	\$40202

^{*}Based on Arts, Sciences, and Business degrees. (Fees for other programs may vary.)

^{**}Based on MS in Accounting. Tuition varies for other graduate degree programs.





Direct Entry and Conditional Admission

Degree-seeking students may apply for direct or conditional admission for undergraduate and graduate degrees.

No IELTS/TOEFL Required

After successful completion of the oncampus Intensive English Program, our university partners will grant graduating students an IELTS/TOEFL waiver.

Scholarships

Most Bridge university partners offer competitive scholarships for international undergraduate students.

On-campus

Some Bridge university partners offer oncampus ESL courses for degree-seeking students. You can quickly immerse yourself in campus life and have a seamless transition to your degree program.



You can contact us at any time with questions regarding studying in the U.S.!



Toll-free: 1 844 396 5336 Norldwide: +1 303 785 8891



ProgramAdvisor@bridge.edu



www.BridgePathways.com



+1 720-220-2990



BridgePathways Headquarters 225 E. 16th Ave., Ste. 120 Denver, CO 80203















